Series 116 – 150 MPa

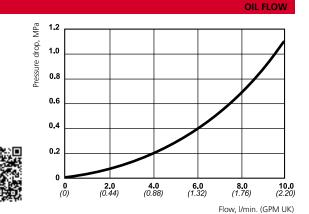
- High working pressure
- Compact design
- Unique sealing design
- Non-drip on connection and disconnection
- Dust caps included as standard
- Nipple without valve available
- Coupling with extra safety ring available

A CEJN original, Series 116 is offered in both standard and Flat-Face designs for use on cylinders, bolt tensioner tools, bearing pullers and more. It features extremely small outside dimensions, and non-drip connection and disconnection are standard. All exposed components are made of zinc-plated steel. The series includes a safety ring design featuring a locking sleeve that prevents accidental disconnection. The couplings and nipples are available in stainless steel and chemically nickel-plated steel for use in corrosive environments. The series also includes a coupling with a 90° angled swivel connection for use in confined areas. Extending the service life of the entire hydraulic system, plastic dust caps are standard on both the couplings and nipples. Aluminum dust caps can be ordered separately.



TECHNICAL DATA

Nominal flow diameter	. 2.5 mm (3/32")
Flow capacity	. 6.0 l/min (1.3 GPM UK)
Max. working pressure	. 150.0 MPa
Min. burst pressure	. 300.0 MPa
Temperature range	30°C - +100°C (-22°F - +212°F)
Material coupling	. Hardened, zinc chromate plated steel
Material nipple	. Hardened, zinc chromate plated steel
Material seal	. Nitrile (NBR) other sealing materials on request
Flow capacity is measured at 0.4 MPa pressure	e drop.



Read more about Dust caps on page 41

		Part No.	Remark	Connection	Length	Diameter	Hexagon	Rec. torque (Nm)	Rec. seal. method
COUPLINGS	Female thread	101161201	-	G 1/8	53.8	28	24	40-50	T1*
		101161202	-	G 1/4″	61.3	28	24	40-50	CMS*
		101161402	-	1/4" NPT	58.3	27.7	24	50-60	-
		101161280	Stainless steel with chemical nickel plated steel locking sleeve	G 1/4″	61.3	28	24	40-50	CMS*
	Female thread with angled connection	101161230	-	G 1/4″	66.6	35	28	50-60	T4*
		101161250	Integrated swivel	G 1/4"	65.8	28	22	40-50	CMS*
COUPLINGS	Female thread	101161422	-	1/4" NPT	58.3	27.7	24	50-60	-
WITH SAFETY LOCK		101161222	-	G 1/4″	61.3	27.7	24	40-50	CMS*
		101161246	Stainless steel with chemical nickel plated steel locking sleeve	G 1/4″	61.3	28	24	40-50	CMS*
NIPPLES WITHOUT VALVE	Male thread	101165252	-	G 1/4″	40.5	25.4	22	80-90	W*
NIPPLES	Female thread	101166201	-	G 1/8	33.3	19.2	17	40-50	T1*
		101166202	-	G 1/4″	38	25.4	22	40-50	CMS*
		101166402	-	1/4" NPT	35.7	25.4	22	30-40	-
		101166241	Stainless steel valve, chemical nickel plated steel body	G 1/4″	38	25.4	22	40-50	CMS*
ADAPTERS	Swivel connection	199501650	Adaptor with integrated swivel	G 1/4″	44	50.5	22	40-50	CMS*

http://www.cejn.com/Products/High-Pressure-Hydraulics/ Couplings--Nipples/Series-116-150-MPa/

Thread connections are listed according to ISO Standards. All measurements are in mm. Check with an authorized CEJN distributor for availability and prices. Please visit our website, www.cejn.com, for general maintenance tips. *CMS= Cejn metal seal (120° cone), T1= rubber metal seal (19 950 0061), T2= rubber metal seal (19 950 0062), T3= rubber metal seal (19 950 0064), T4= high strength rubber metal seal (19 950 0083), W= cupper washer (09 950 4600).

Series 116 – T-Connection 150 MPa

• One-piece design

- Lightweight, compact
- Cost-effective

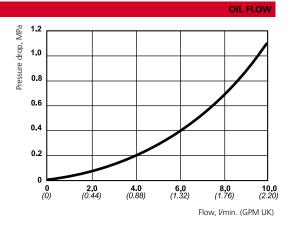
CEJN's Series 116 T-Connection is a lightweight, one-piece coupling and nipple combination for making serial connections on high-pressure hydraulic tools, such as bolt tensioners and cylinders. Replacing traditional porting blocks that can require up to 13 components with at least five different part numbers, the compact T-connection minimizes risk for leakage by reducing potential leak points. A modified seal enables the nipple valve to handle dynamic load while disconnected, without the risk of seal damage. The tested, pre-assembled connection comes ready for installation, thereby saving assembly time and costs.




TECHNICAL DATA

Nominal flow diameter 2.5 mm (3/32")	
Flow capacity	
Max. working pressure 150.0 MPa	
Min. burst pressure	
Temperature range30°C - +100°C (-22°F - +	212°F)
Material coupling Hardened, zinc chromate p	lated steel
Material nipple Hardened, zinc chromate p	lated steel
Material seal Nitrile (NBR) other sealing r	materials on request

Flow capacity is measured at 0.4 MPa pressure drop





Read more about Dust caps on page 41

		Part No.	Length
Α	With 1 coupling and 2 nipples	101163166	103
В	With 2 couplings and 1 nipple	101163116	121
С	With 2 couplings and 1 nipple	101163161	149
D	With 3 couplings	101163111	149
E	With 1 coupling and 2 nipples	101163616	94
F	With 3 nipples	101163666	94

All measurements are in mm. All measurements are in mm. Please visit our website, www.cejn.com, for general maintenance tips.



http://www.cejn.com/Products/High-Pressure-Hydraulics/ Couplings--Nipples/Series-116-T-Connection/